

# **ESL Virtual Learning**

# Grades 9-12/LEP Content Areas

**April 21 2020** 



Lesson: High Frequency Words Part 1

April 21st, 2020

**Objective/Learning Target:** 

I can decode words using syllabic patterns and letter-sound relation.

# Watch the Lesson HERE!

### **Vowel Chart**

	sho	short		long	
а	apple	cat	acorn	cake	
e	elephant	→⊖ net	eagle	leaf	
i	igloo	pig	ice cream	kite	
0	octopus	dog	ocean	soap	
u	umbrella	sun	unicorn	glue	

# New Friend

I met you,

You met me,

At a picnic in the park.

Í said, Hi!

You said, "Hey!"

We played soccer until dark.

I met you,

You met me,

At the park again,

I said, "Hi!"

You said, "hey!"

I'm glad you're my new friend.

# Record a Video:

https://flipgrid.com/6bf0117d

Read the story, "New Friend" on the video!

"This is a quote. Words full of wisdom that someone important said and can make the reader

01

# Company

You could enter a subtitle here if you need it

### The Slide Title Goes Here!

Do you know what helps you make your point clear? Lists like this one:

- They're simple
- You can organize your ideas clearly
- You'll never forget to buy milk

And the most important thing: the audience won't miss the point of your presentation

# Maybe You Need to Divide the Content



#### Mercury

Mercury is the closest planet to the Sun and the smallest one in the Solar System—it's only a bit larger than our Moon. The planet's name has nothing to do with the liquid metal, since it was named after the Roman messenger god, Mercury

#### Venus

Venus has a beautiful name and is the second planet from the Sun. It's terribly hot—even hotter than Mercury—and its atmosphere is extremely poisonous. It's the second-brightest natural object in the night sky after the Moon



# You Could Use Three Columns, Why Not?



#### Mars

Despite being red, Mars is actually a cold place. It's full of iron oxide dust, which gives the planet its reddish cast



Venus has a beautiful name and is the second planet from the Sun. It's terribly hot, ever hotter than Mercury





#### Neptune

Neptune is the farthest planet in our Solar System. It's the fourth-largest by diameter and the densest

# A Picture Always Reinforces the Concept

Images reveal large amounts of data, so remember: use an image instead of long texts.



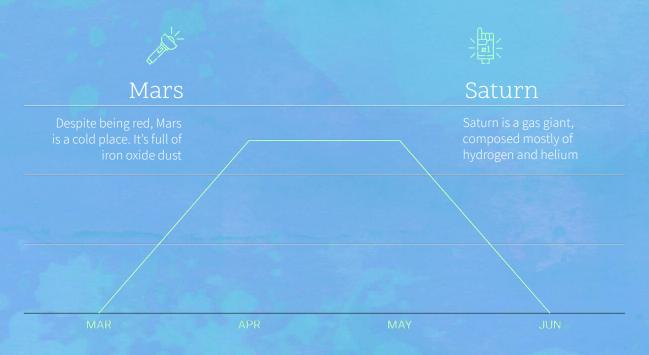


# Company

You could enter a subtitle here if you need it 02

# Awesome Words

### Use a Graph to Display Your Data

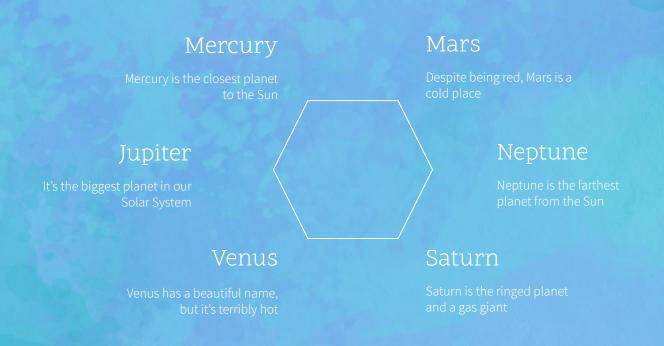


If you want to modify this graph, click on it, follow the link, change the data and replace it

# Infographics Make Your Idea Understandable...



# Sometimes, Reviewing Concepts Is a Good Idea



# Try Using Infographics!

#### Jupiter

It's the biggest planet in our Solar System

#### Mercury

Mercury is the closest planet to the Sur



#### Venus

Venus has a beautiful name, but it's terribly hot

# ...And the Same Goes for Tables

	Mass (Earths)	Diameter (Earths)	Surface Gravity (Earths)	
Mercury	0.06	0.38	0.38	
Mars	0.11	0.53	0.38	
Saturn	95.2	9.4	1.16	

### What about the Percentages?

80%

#### Mars

Despite being red, Mars is a cold place, not hot. It's full of iron oxide dust

40%

#### Mars

Despite being red, Mars is a cold place, not hot. It's full of iron oxide dus

# This Is a Map



# A Timeline Always Works Fine



### What about Four Columns?

#### Mars

Despite being red, Mars is actually a cold place. It's full of iron oxide dust, which gives the planet its reddish cast

#### Neptune

Neptune is the farthest plane from the Sun and the fourth-largest by diameter ir our Solar System

#### Venus

Venus has a beautiful name and is the second planet from the Sun. It's terribly hot, even hotter than Mercury

#### Saturn

Yes, Saturn is the ringed planet. It's a gas giant, composed mostly of hydroger and helium

### How about This Timeline?



03

# Company

You could enter a subtitle here if you need it

# 4,498,300,000

Big numbers catch your audience's attention

# 333,000.00

earths is the Sun's mass

# 24h 37m 23s

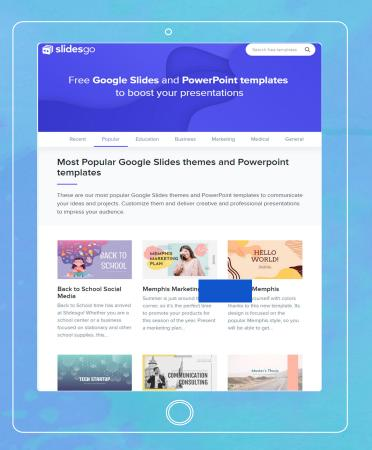
is Jupiter's rotation period

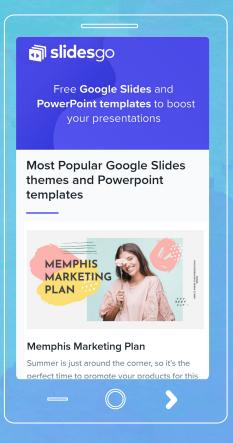
386,000 km

is the distance between the Earth and the Moor

# Tablet App

You can replace the image or the screen with your owr work. Just delete this one, add yours and send it to the back





### Mobile Web

You can replace the image on the screen with your own work. Just delete this one, add yours and send it to the back Do you have any questions?

youremail@freepik.com +91 620 421 838 yourcompany.com

# Thanks!

CREDITS: This presentation template was created by Slidesgo, including icons by Flaticon, and infographics & images by Freepik.

Please keep this slide for attribution

### Resources

Did you like the resources on this template? Get them for free at our other websites.

#### PSD

Background designed by Slidesgo

#### PHOTOS

- Portrait of a smiling young woman with holi color face
- Rear view of a two young woman dancing in holi festival

#### Instructions for use

In order to use this template, you must credit <u>Slidesgo</u> by keeping the **Thanks** slide.

#### You are allowed to:

- Modify this template.
- Use it for both personal and commercial projects.

#### You are not allowed to:

- Sublicense, sell or rent any of Slidesgo Content (or a modified version of Slidesgo Content).
- Distribute Slidesgo Content unless it has been expressly authorized by Slidesgo.
- Include Slidesgo Content in an online or offline database or file.
- Offer Slidesgo templates (or modified versions of Slidesgo templates) for download.
- Acquire the copyright of Slidesgo Content.

For more information about editing slides, please read our FAQs or visit Slidesgo School:

https://slidesgo.com/fags and https://slidesgo.com/slidesgo-school

### Fonts & colors used

This presentation has been made using the following fonts:

#### **Scope One**

(https://fonts.google.com/specimen/Scope+One)

#### **Assistant**

(https://fonts.google.com/specimen/Assistant)

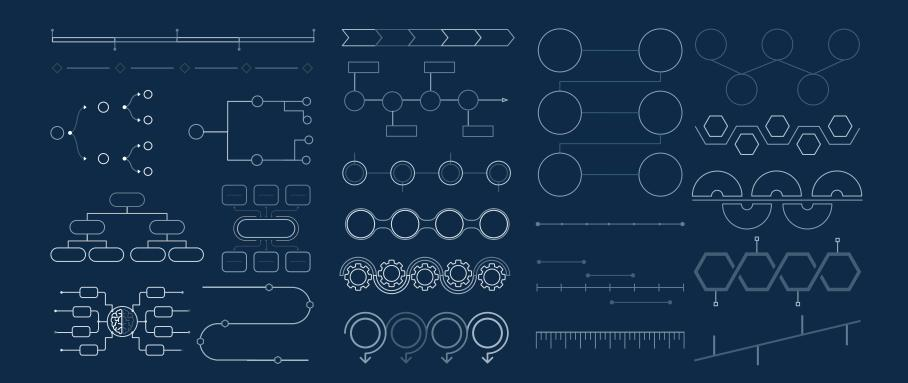
#ffffff #70c4e8 #a4daf1

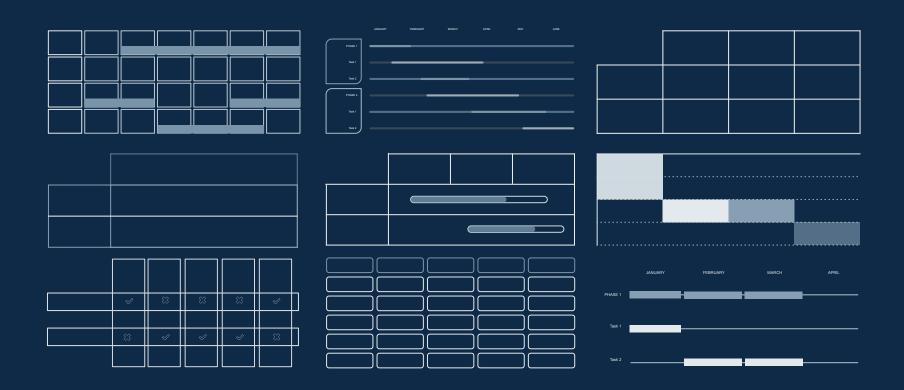
### Use our editable graphic resources...

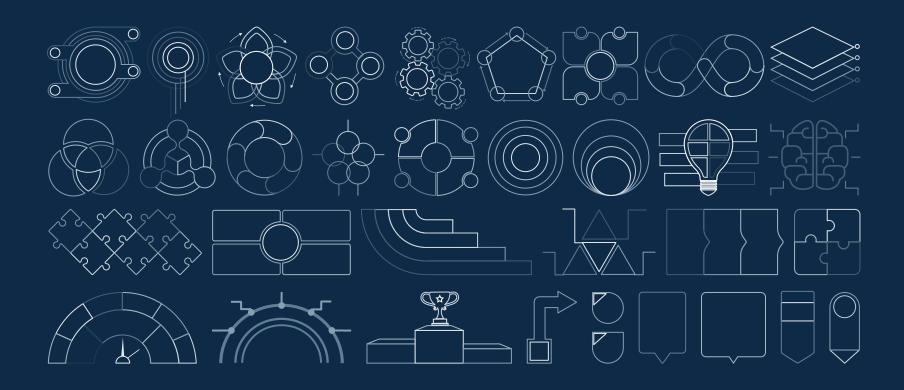
You can easily resize these resources, keeping the quality. To change the color, just ungroup the resource and click on the object you want to change. Then, click on the paint bucket and select the color you want. Don't forget to group the resource again when you're done.














#### ...and our sets of editable icons

You can resize these icons, keeping the quality.

You can change the stroke and fill color; just select the icon and click on the paint bucket/pen. In Google Slides, you can also use Flaticon's extension, allowing you to customize and add even more icons.



### **Educational Icons**



## **Medical Icons**



#### **Business Icons**

# 

#### Teamwork Icons



# Help & Support Icons



## **Avatar Icons**




### **Creative Process Icons**



# Performing Arts Icons



## Nature Icons



# SEO & Marketing Icons



# **slides**go